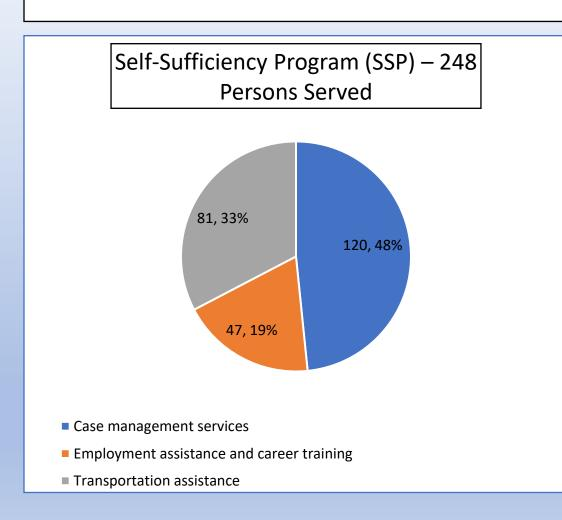


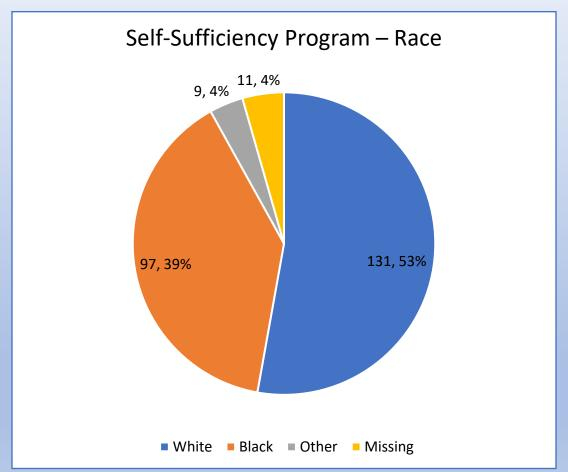
2021 Community Services Block Grant (CSBG) Report

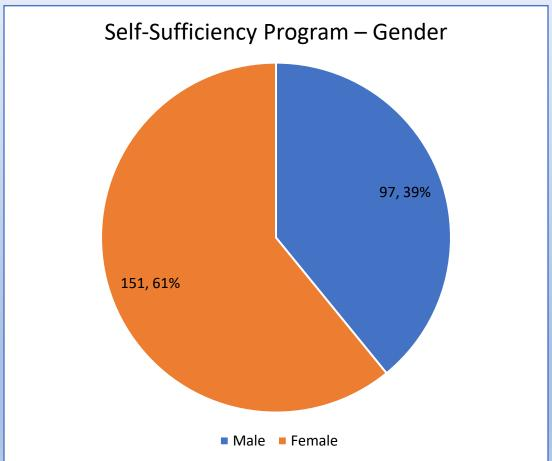
2021 CSBG Report – January – December

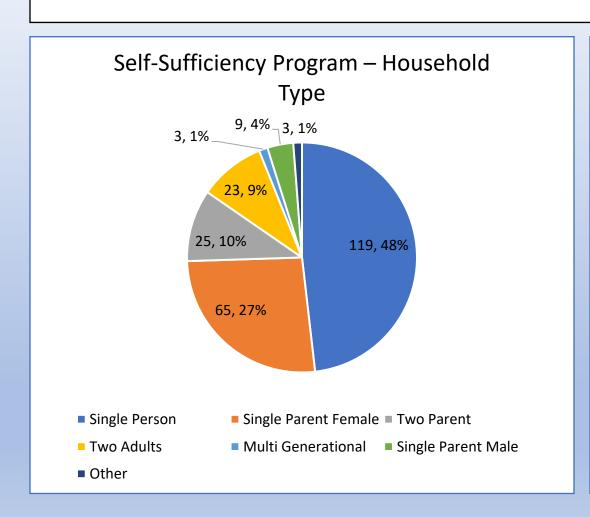
- 2021 CSBG formula funds totaled \$1,210,078. Expenses January December totaled \$1,200,628 or 99% of allocation. CSBG formula funds supported self-sufficiency case management services, career prep and training services, employment assistance services, financial literacy and tax preparation services, transportation services, financial training services for human services, and summer food program capacity building. Funds also supported DHS staff who manage and administer the CSBG. Unexpended funds of \$9,450 are rolled over and available to expend in 2022.
- 2020-21 CSBG emergency discretionary funds totaled \$40,000. Expenses totaling \$35,239 occurred in 2020 in support of food distributions at community partner sites. The remaining \$4,864 was expended in 2021 in support of providing computer stations at a community partner location for their homeless/housing program.
- 2020-22 CSBG CARES supplemental funds total \$1,724,946. Expenses through December 2021 total \$1,110,607 or 64% of allocation. Funding ends September 30, 2022. CSBG CARES supplemental funds support basic needs/emergency assistance services, employment and career training services, and public benefits outreach and enrollment. The full allocation will be expended by the grant end date.

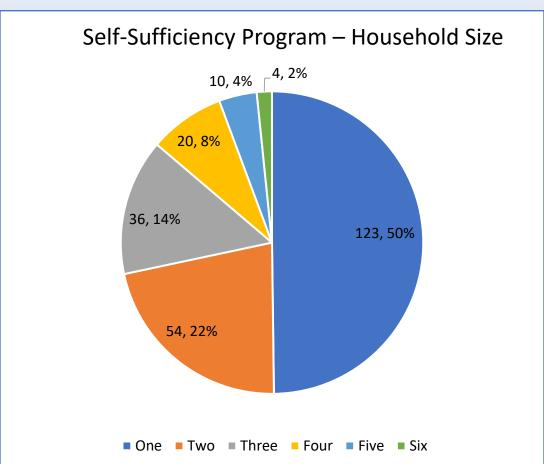


- SSP served 248 unduplicated persons in 2021 compared to 220 unduplicated persons in 2020.
- Case management services were provided to 120 persons in 2021 compared to 107 persons in 2020.
- provided to 43 persons in 2021 compared to 30 persons in 2020.
- Career training services were provided to 4 persons in 2021, the same as in 2020.
- Transportation services were provided to 81 persons in 2021 compared to 83 in 2020.



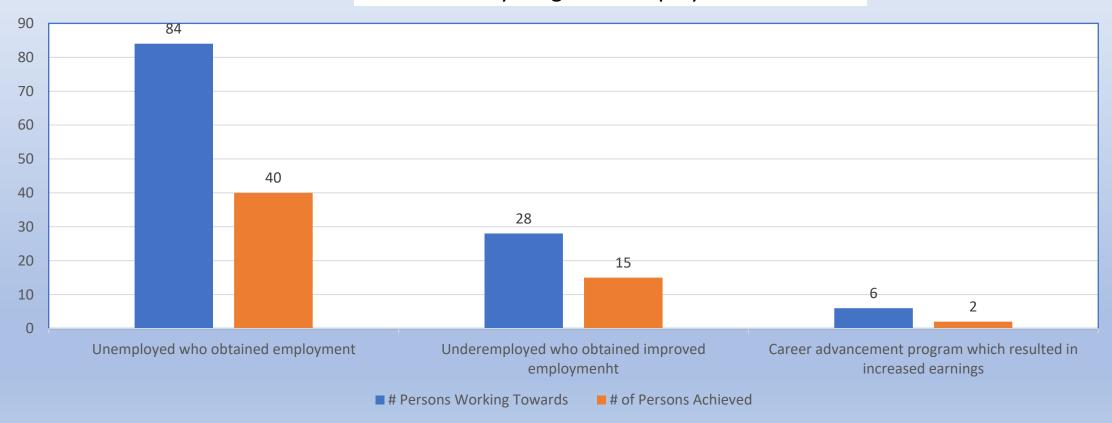






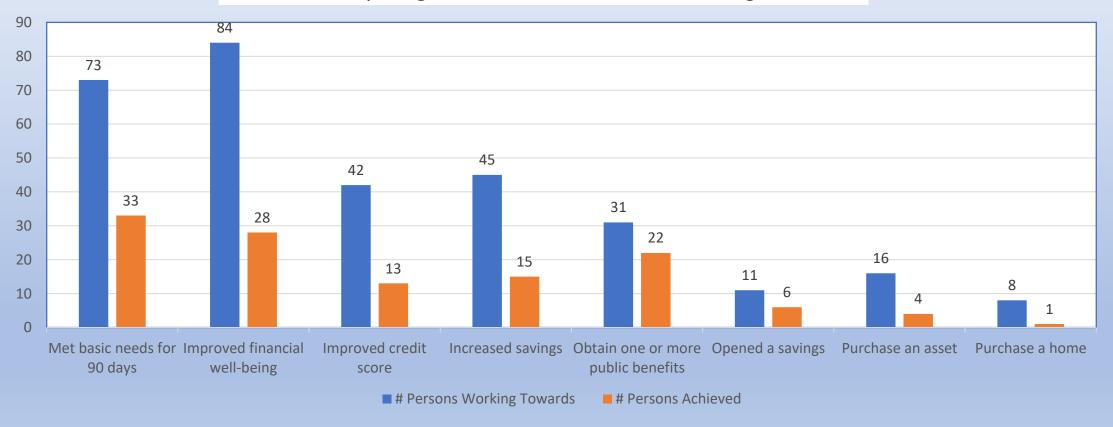
#### 2021 CSBG Formula Funds

## Self-Sufficiency Program – Employment Outcomes



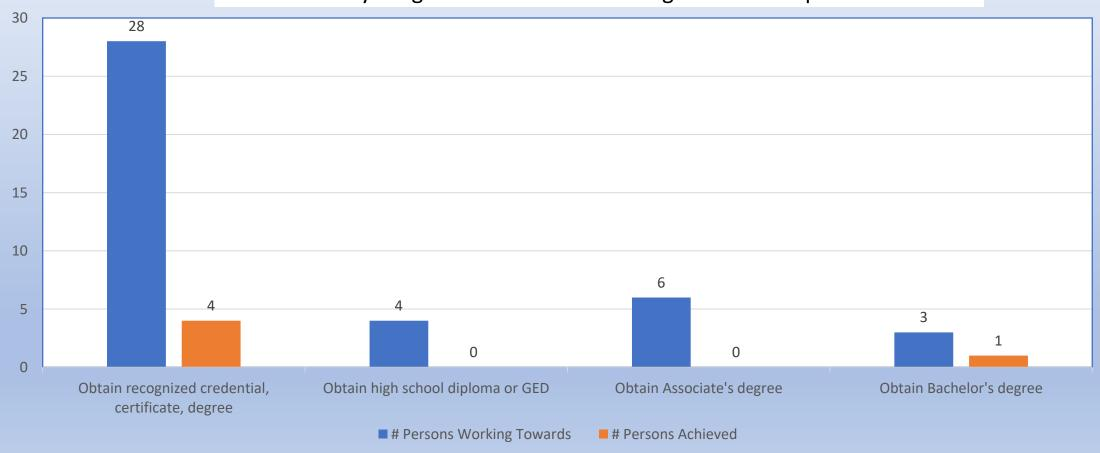
#### 2021 CSBG Formula Funds

## Self-Sufficiency Program – Income and Asset Building Outcomes



2021 CSBG Formula Funds

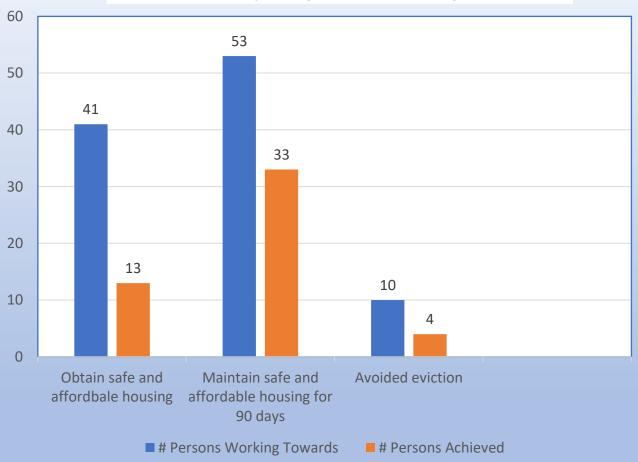
## Self-Sufficiency Program – Education and Cognitive Development Outcomes



#### 2021 CSBG Formula Funds

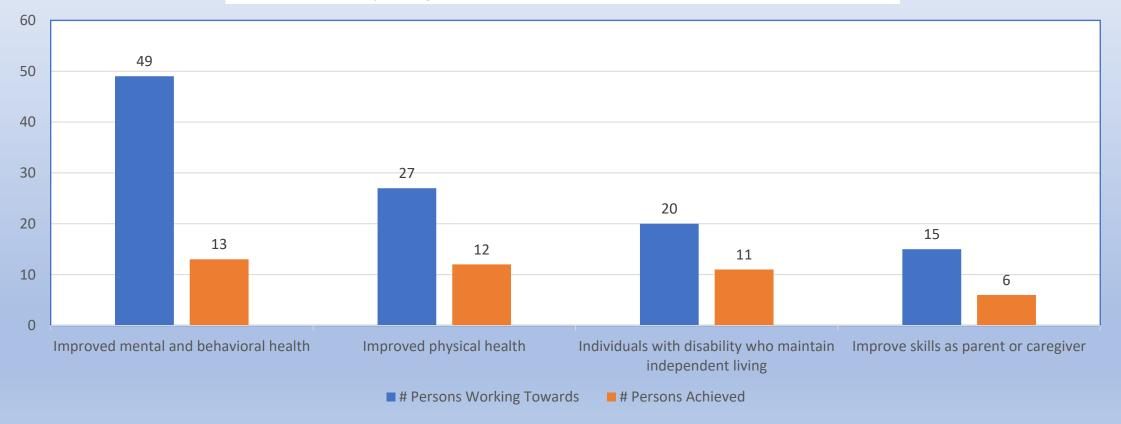
- The low number of persons who obtained safe and affordable housing was influenced by a tight housing market and an increase in rental housing costs.
- 55% of self-sufficiency program clients reside in rental housing.

## Self-Sufficiency Program – Housing Outcomes

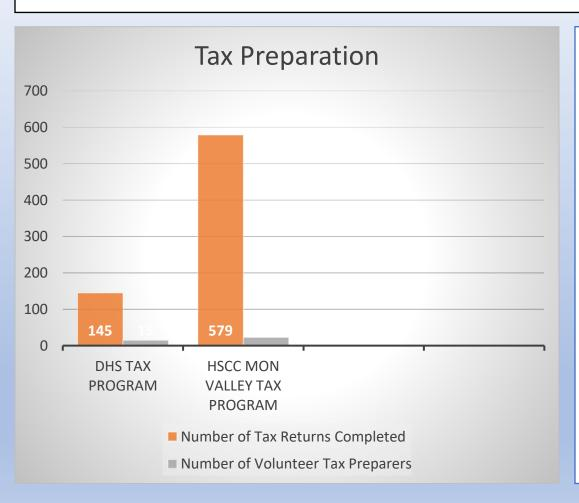


#### 2021 CSBG Formula Funds

## Self-Sufficiency Program – Health and Social/Behavioral Outcomes



2021 CSBG Formula Funds (2020 tax filing season)



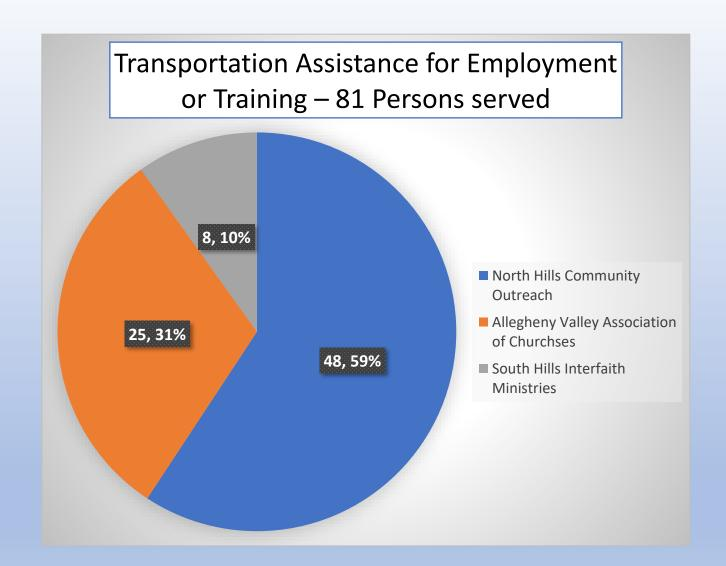
- Tax preparation is an Internal Revenue Service (IRS) certified Volunteer Income Tax Assistance (VITA) Program.
- Tax preparation programs are members of the Free Tax Campaign coordinated by United Way of SW PA.
- 38 certified volunteer tax preparers.
- 724 tax returns.
- \$1,169,078 in federal refunds which includes \$257,118 in Earned Income Tax Credit.

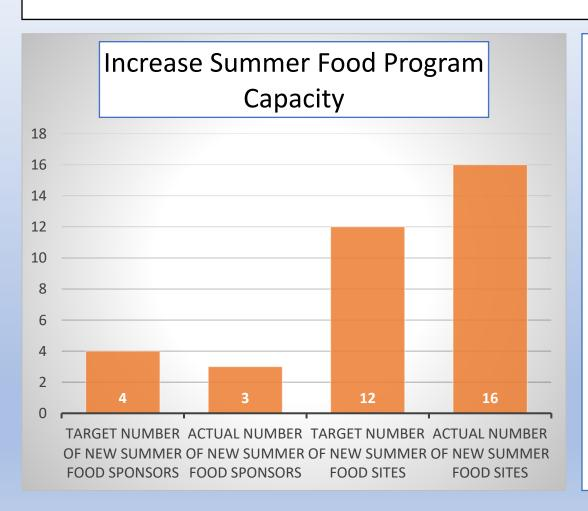
- The goal of the Financial Literacy program is to increase the financial knowledge and skills of Mon Valley Residents.
- The Human Services Center Corporation partnered with various organizations to deliver mostly virtual financial literacy workshops.
- Over 470 people attended financial literacy workshops.
- Workshops topics included savings and budgeting, utility and rental assistance, credit, emergency financial planning, taxes, foreclosure, managing debt.



- Your Money Your Goals financial training for human services professionals equips staff with the skills and confidence needed to assist their clients to improve financial stability and economic security.
- A total of 57 staff were trained in 2021.
- The training is adapted from the curriculum developed by the Consumer Financial Protection Bureau.

- Transportation as a service/case type was added to the Synergy client management information system effective July 1, 2021.
- Data analysis regarding persons who received transportation will be improved with the transition to the Synergy client management information system.



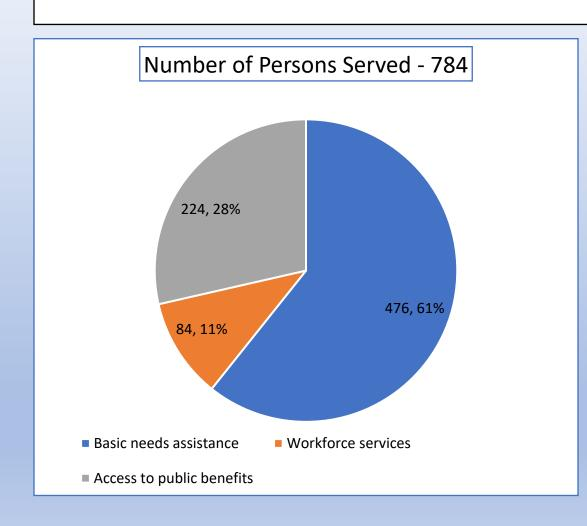


- Greater Pittsburgh Community Food Bank targeted areas for Summer Food Program expansion using census data, current sites, identifying number of children who qualify.
- Meetings were held with current sponsors to discuss increased coverage.
- Held a learning academy for sponsors and a summit termed Summer Meals Matter.
- Actual number of new food sponsors was 1 less than target while actual number of new summer food sites was 4 more than target.

2021 CSBG Formula Funds

### **Major Activities**

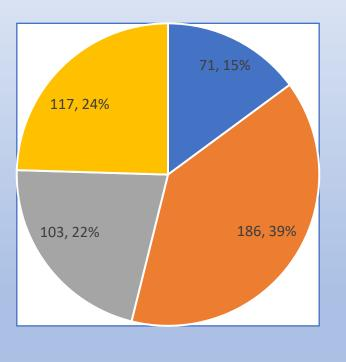
- Community needs assessment required every 3 years was completed and published.
- Community action strategic plan required no less than every 5 years was completed and published.
- Annual customer satisfaction report was completed.
- Virtual Introduction to ROMA training was provided.
- In-person poverty simulation with a local charter school was facilitated.
- Client management system enhancements including adding transportation case type and assistance summary screen was completed.



- A total of 784 persons have been served including 476 who received basic needs assistance, 224 who received information and assistance regarding CTC and P-EBT benefits, and 84 who received workforce services.
- Basic needs assistance services highest two months of usage was October 2020 and April 2021.
- Information and assistance regarding Child Tax Credit (CTC) and Pandemic EBT (P-EBT) food assistance was provided from July 2021 through December 2021.
- Workforce services began December 2020.

CSBG CARES Funds – September 2020 – December 2021

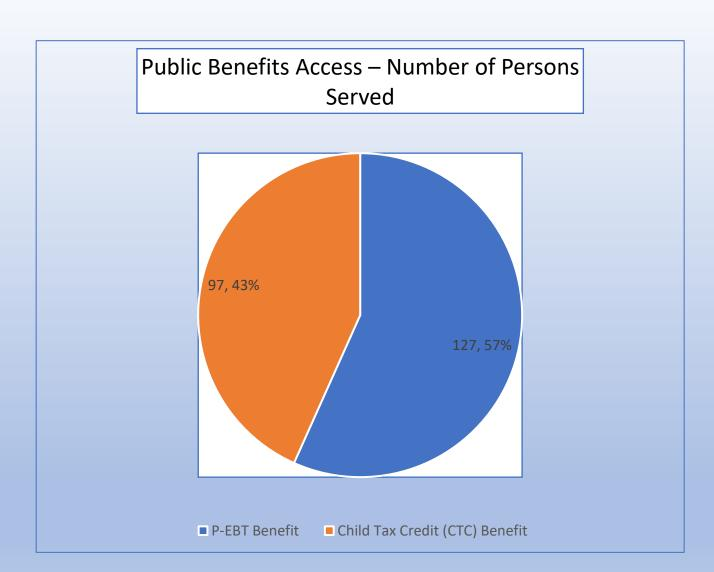
Basic Needs Assistance – 476 Unduplicated Persons Served



■ Allegheny Valley Associaton of Churches ■ Human Services Center ■ North Hills Community Outreach ■ South Hills Interfaith Ministries

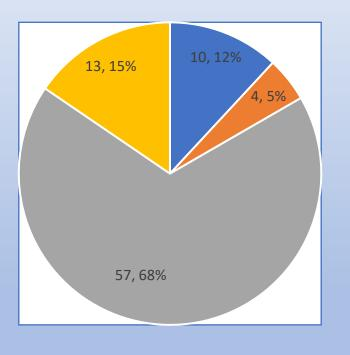
CSBG CARES Funds – Project Period July 2021 – December 2021

- Just Harvest had contact with 127
  persons regarding problems with
  accessing P-EBT benefits. Just Harvest
  confirmed that 76 of these persons did
  receive P-EBT benefits. P-EBT benefits
  provided financial support for families
  with school age children who were
  eligible for Free and Reduced Lunch
  Program but who did not receive meals
  due to school closures.
- Just Harvest had contact with 97 persons who had questions and needed assistance regarding how to access the enhanced Child Tax Credit (CTC).



CSBG CARES Funds – December 2020 – December 2021

Workforce Services – 84 Unduplicated Persons Served

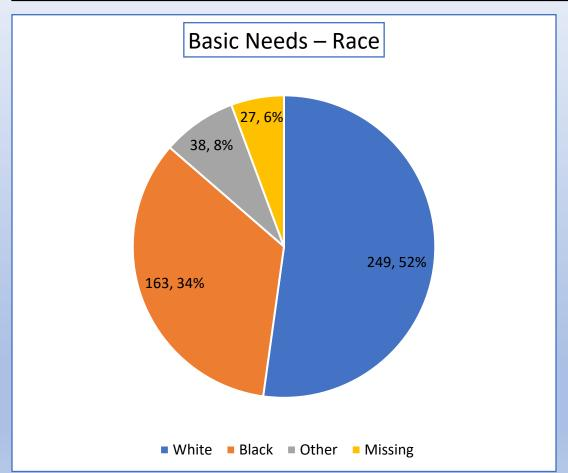


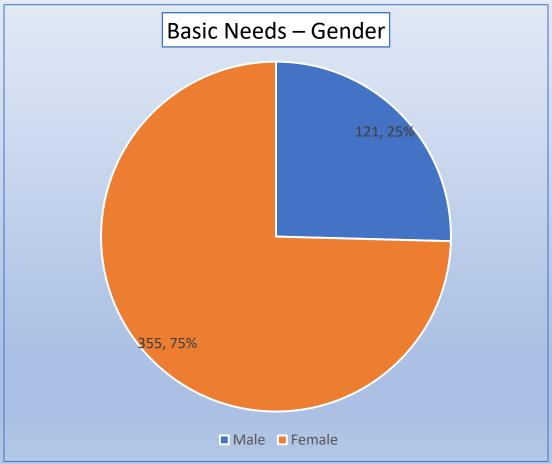
■ Unemployed youth (18-24)

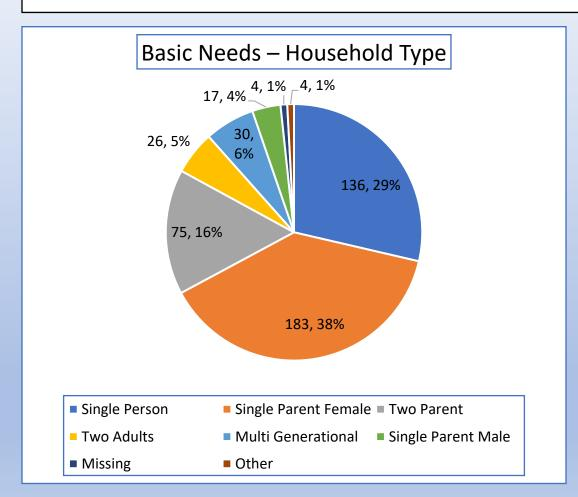
Underemployed youth (18-24)

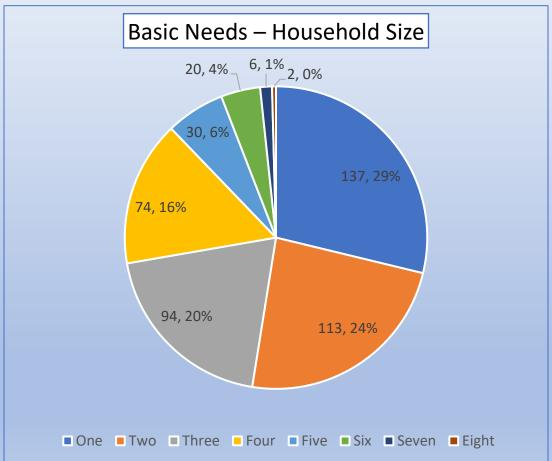
Unemployed adults

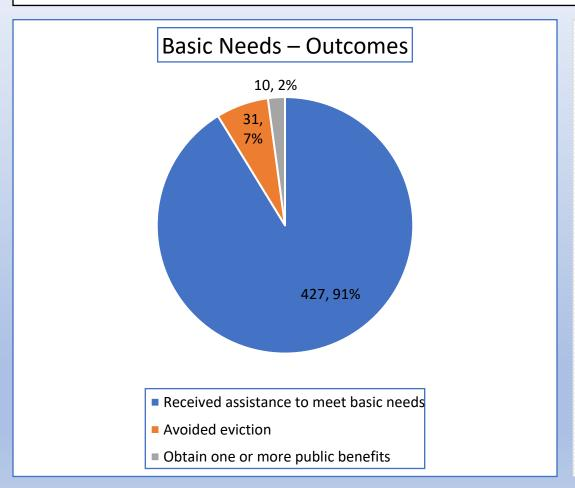
Underemployed adults

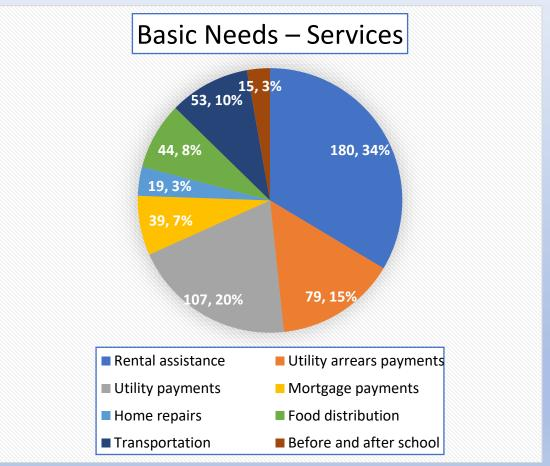


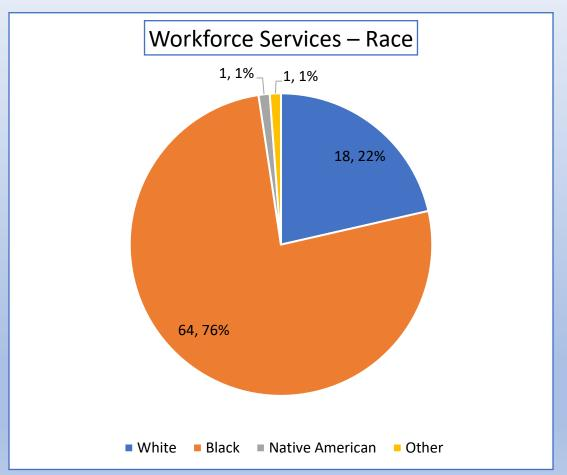


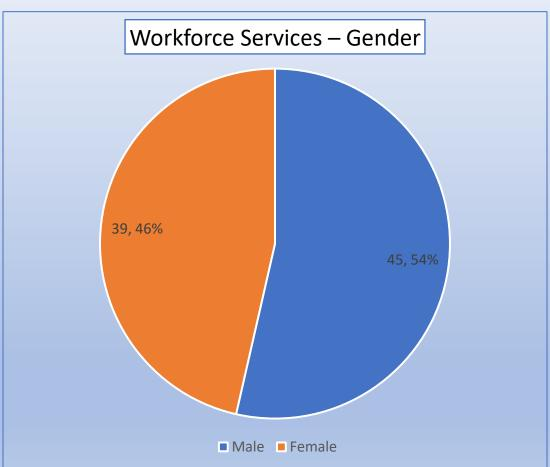


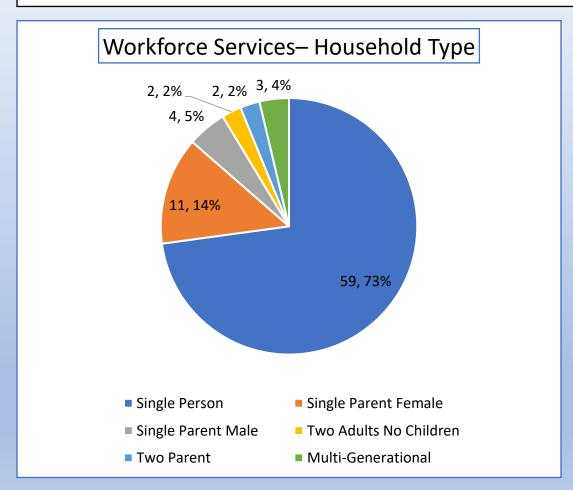


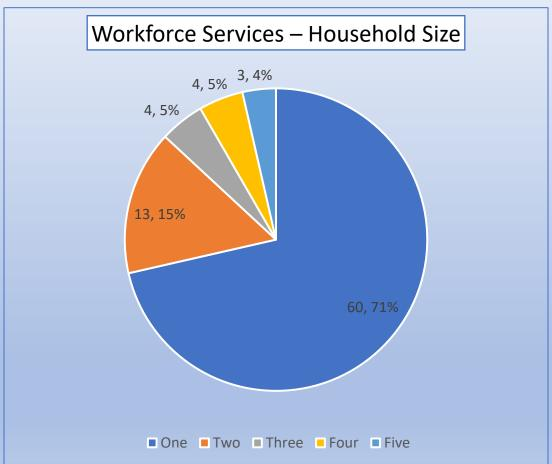




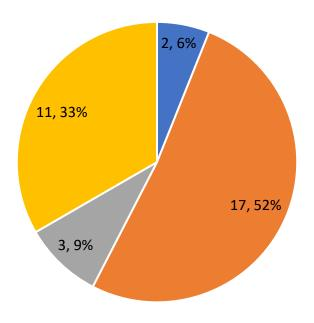












- Unemployed youth who obtained employment
- Underemployed adults who obtained employment

- Unemployed adults who obtained employment
- Individuals who obtained recognized certification or credential

2021 CSBG Report – January – December

 Data for this report was derived from several sources including the Synergy Self-Sufficiency Program client management information system, CSBG financial reports, reports from contracted community partners, and internal program reports.